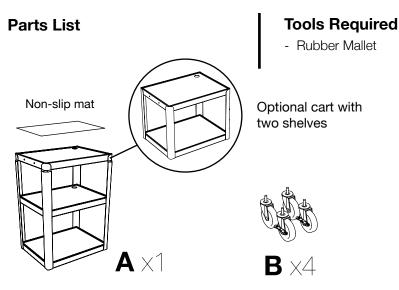
## LUXOR H.WILSON

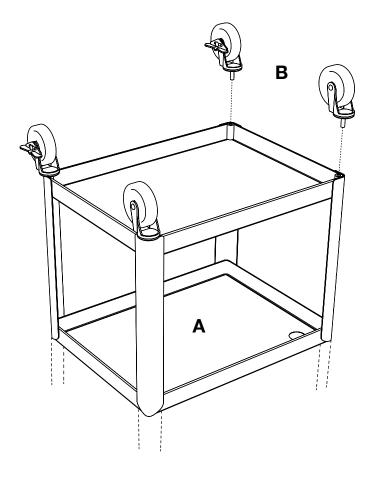
www.luxorfurn.com www.hwilson.com

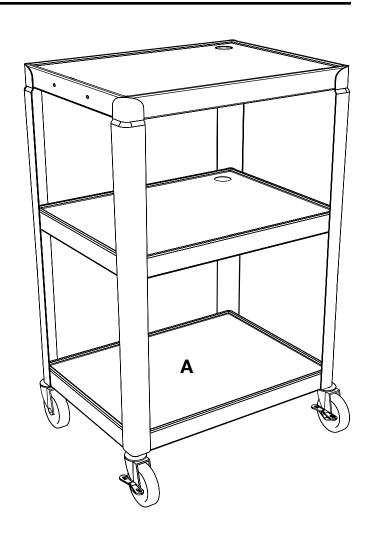
## Fixed Height Metal Cart

**Instructions** 

AV42, AV34, AV26, W42, W34, W26







## 0

Position the cart frame **A** so that the caster holes are facing up. Insert caster **B** into the caster holes on the bottom of **A**. Use a mallet to set the casters properly.



Flip cart frame **A** . Place Non-slip mat on desired shelf. The cart is now complete.

## LUXOR H.WILSON

Instructions

Number of outlets

may vary.

