# AS-AMP1<sup>™</sup>

## **40 Watt Digital Amplifier**

<u>User Manual</u>



Manual Number: 100818





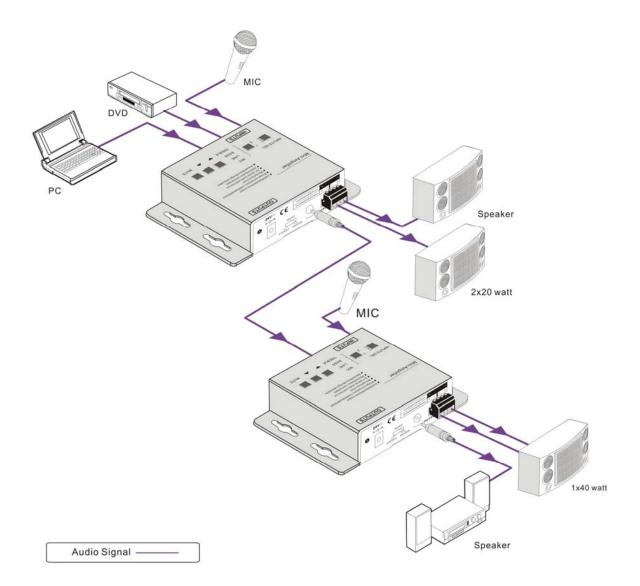
The **AS-AMP1**<sup>™</sup> has been tested for conformance to safety regulations and requirements, and has been certified for international use. However, like all electronic equipments, the AS-AMP1 should be used with care. Please read and follow the safety instructions to protect yourself from possible injury and to minimize the risk of damage to the unit.

- Follow all instructions and warnings marked on this unit.
- Do not attempt to service this unit yourself, except where explained in this manual.
- Provide proper ventilation and air circulation and do not use near water.
- Keep objects that might damage the device and assure that the placement of this unit is on a stable surface.
- Use only the power adapter and power cords and connection cables designed for this unit.
- Do not use liquid or aerosol cleaners to clean this unit. Always unplug the power to the device before cleaning.

### Introduction

The **AS-AMP1<sup>™</sup>** is a small digital amplifier (Class D), with EQ control and MIC mixer function. It is in a small enclosure but with powerful functions including bridge connection, dual-mono, EQ control, microphone mixer, and more.

Applications include classrooms, small meeting rooms, lecture halls, bars, etc.



### **Features**

- 2x20 watt @ 40hm as the default amplifier output.
- Bridge connection function. The user can switch the AS-AMP1 to be 1x40Watt@8Ohm by bridge connection.
- Dual-mono function. The user can sum up the stereo audio to two times mono audio.
- Microphone mixer function. The microphone will be mixed to the line audio output, and separately controllable.
- Two stereo audio inputs, switchable by button, remote or RS232.
- Volume/Bass/Treble controllable by buttons or RS232.
- Line audio output, with volume controllable.
- Optional control solution, by IR remote or volume panel.
- RS232 control with smart feedback.
- Antistatic case design: providing good protection for long-term and stable performance
- Internal international power supply (100Volt~240Volt AC, 50/60Hz) For worldwide compatibility.
- Fast switching speed.
- LED indicator, for power and working status.

### **Specifications & Package Contents**

Model Name		AS-AMP1 <sup>™</sup>		
Audio Input				
Input		2 Stereo audio, 1 MIC		
Input Connector		2 RCA, 1 3.5mm jack, 1 6.5mm jack		
Input Impedance		>10ΚΩ		
Frequency		20Hz ~ 20KHz		
SNR		80dB at maximum output		
Stereo Channel Separation		>75dB@20Hz ~ 20KHz		
Voltage Gain		32dB		
Audio Outp	out			
Output		1 Amplifier, 1 Stereo audio		
Output Connector		1 Captive screw connector(4 pole), 1 3.5mm jack		
Output Impedance		50Ω/Stereo, 4~8Ω/Amplifier		
CMRR		>70dB@20Hz ~ 20KHz		
Bandwidth		20Hz ~ 25KHz		
THD + Noise		1%@1KHz, 0.3%@20KHz at nominal level		
Power Output		2x20Watt (4Ohm)		
Control Port		DE-9 [9-pin D-sub female] 2= TX, 3=RX, 5=GND		
IR Remote		Optional		
Mechanical				
Housing		Metal enclosure		
Dimensions	Model	123 x 87 x 38	mm [4.84″ x 3.43″ x <sup>*</sup>	1.5″]
$[L \times W \times H]$	Package			
Weight	Model	.5Kg [1.10 lbs]		
weight	Package			
Fixedness		Wall Mount Key holes		
Power supply		24V 3A DC		
Power consumption				
Operation temperature		0~40°C [32~104°F]		
Storage temperature		-20~70°C [-4~140°F]		
Relative humidity		10~90% RH [no condensation]		
Package Contents		1x AS-AMP1	1x 24V 3A PSU	1x User Manual

### **Panel Descriptions**

### Top Panel



### Front Panel



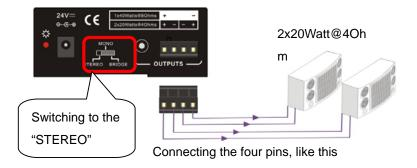
### Rear Panel



### **Audio Connections**

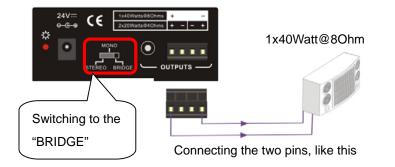
#### Default output: 2x20Watt@4Ohm

The default output of the amplifier is 2x20Watt@4Ohm.



#### Bridge connection: 1x40Watt@8Ohm

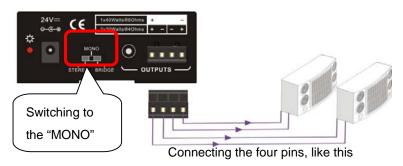
The AS-AMP1 has the bridge connection, to double the output power at 1x40Watt@8Ohm. It will sum up the input left channel and input right channel to be mono output, and the power is up to 40Watt. The bridge connection is:



#### Dual-mono output:

The AS-AMP1 also has the function of double-mono output. It can sum up the left and right channel, to be the mono audio output. In this way, the both of the outputs are showing the same mono audio.

The connection is:

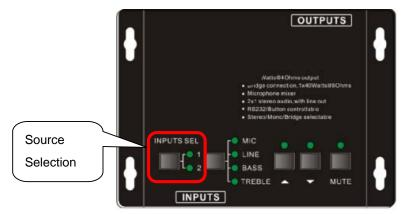


### **Front Panel Control**

The buttons provide the control of volume/EQ and switching.

#### Audio switching:

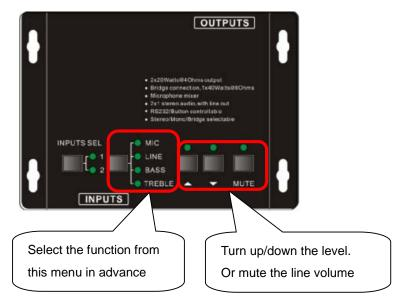
There are two switchable stereo audio inputs, one 2xRCA input, and one 3.5mm jack input. It can be switched through the buttons as below:



#### Volume/EQ controlling:

The line volume and Microphone volume can be controlled by the buttons.

The Mic Volume, Line volume, Line bass, and Line treble can be selected by the buttons, and controlled up/down/mute by the function buttons.



For example, to turn up the line volume, you should select the "LINE" first, and then press the button ".

### **Communciation Protocol**

Baud rate: 9600Data bit: 8Stop bit: 1Parity bit: noneDE-9 [9-pin D-sub female] 2= TX, 3=RX, 5=GND

Command	Function Desctription	Feedback Code
1A1.	Switching the audio to input 1	A: 1 -> 1
2A1.	Switching the audio to input 2	A: 2 -> 1
0A0.	Mute Audio	Mute Audio
0A1.	UnMute Audio	UnMute Audio
600%	Checking the working status	A: 1 -> 1 Volume :30 Bass 00 Treble 00
601%	MIC volume up	Volume of MIC : 51
602%	MIC volume down	Volume of MIC : 51
603%	Line volume up	Volume of LINE : 51
604%	Line volume down	Volume of LINE : 51
605%	Bass level up	Bass of LINE : 04
606%	Bass level down	Bass of LINE : 04
607%	Treble level up	Treble of LINE : 04
608%	Treble level down	Treble of LINE : 04
609%	Initialization, back to the default setting	A: 1 -> 1 Volume :50 Bass 07 Treble 07

Command	Function Description	Feedback Code
5[x][x]%	Preset MIC volume, [xx] is ranging from [00] to	Volume of MIC :50
	[60].	
	61 degrees in total.	
7[x][x]%	Preset line volume, [xx] is ranging from [00] to [60].	Volume of LINE :50
	61 degrees in total.	
8[x][x]%	Preset the bass level, [xx] is ranging from [00] to	Bass of LINE: 04
	[08].	
	9 degrees in total.	
9[x][x]%	Preset the treble level, [xx] is ranging from [00] to	Treble of LINE : 04
	[08].	
	9 degrees in total.	

#### Notice:

1: The letter inside bracket [] is the variable code, which is the changeable.

2: The bracket [] is not included to the RS232 commands.

#### Example 1

Switching the input 2 to the line out. Send the RS232 command: [2A1.]

#### Example 2

Turning up the volume of line audio. Send the RS232 command: [603%]

#### Example 3

Preset the MIC volume to be "21" degree. Send the RS232 command: [521%]

#### Example 4

Checking the working status of AS-AMP1. Send the RS232 command: [600%]

### **Limited 3 Year Warranty**

Aurora Multimedia Corp. ("Manufacturer") warrants that this product is free of defects in both materials and workmanship for a period of 3 years as defined herein for parts and labor from date of purchase. Motorized mechanical parts (Hard Drives, DVD, etc), mechanical parts (buttons, doors, etc), remotes and cables are covered for a period of 1 year. Batteries are not covered by this warranty. During the warranty period, and upon proof of purchase, the product will be repaired or replaced (with same or similar model) at our option without charge for parts or labor for the specified product warranty period.

This warranty shall not apply if any of the following:

- A) The product has been damaged by negligence, accident, lightning, water, act-of-God or mishandling; or,
- B) The product has not been operated in accordance with procedures specified in operating instructions: or,
- C) The product has been repaired and or altered by other than manufacturer or authorized service center; or,
- D) The product's original serial number has been modified or removed: or,
- E) External equipment other than supplied by manufacturer, in determination of manufacturer, shall have affected the performance, safety or reliability of the product.
- F) Part(s) are no longer available for product.

In the event that the product needs repair or replacement during the specified warranty period, product should be shipped back to Manufacturer at Purchaser's expense. Repaired or replaced product shall be returned to Purchaser by standard shipping methods at Manufacturer's discretion. Express shipping will be at the expense of the Purchaser. If Purchaser resides outside the contiguous US, return shipping shall be at Purchaser's expense.

No other warranty, express or implied other than Manufacturer's shall apply.

Manufacturer does not assume any responsibility for consequential damages, expenses or loss of revenue or property, inconvenience or interruption in operation experienced by the customer due to a malfunction of the purchased equipment. No warranty service performed on any product shall extend the applicable warranty period.

This warranty does not cover damage to the equipment during shipping and Manufacturer assumes no responsibility for such damage.

This product warranty extends to the original purchaser only and will be null and void upon any assignment or transfer.

Aurora Multimedia Corp. 205 Commercial Court, Morganville, NJ 07751 Phone: (732) 591-5800 Fax: (732) 591-5801 www.auroramultimedia.com