ADX10 LAVALIER CONDENSER MICROPHONE

OVERVIEW:

The ADX10 is a miniaturized condenser microphone designed for lavalier applications such as speech, presentation and theatrical production. Known for its clarity, resistance to feedback and ease of operation, the ADX10 has the ability to accurately capture and reproduce vocals from a comfortable distance of 4"-8".

The ADX10 is characterized with a uniformly controlled cardioid polar pattern, helping to isolate the area or section being miked from other vocals or instruments on stage. With a smooth and accurate frequency range of 50 Hz - 18 kHz, the ADX10 is lightweight, low profile and will provide natural sound with exceptional transient response.

The ADX10, primarily for use with the Audix RAD360 wireless system, includes a tie-clip, 3' attached cable terminating to a mini-XLRf connector. The wired version (ADX10 P) includes an 8' cable terminating to a mini-XLRf connector, tie clip, external windscreen and a phantom power adapter module (APS 910). The ADX10 P, for wired use, includes a tie clip, an 8' cable terminating to an mini XLR-f connector and a phantom power adapter (APS 910).

Manufactured to high standards and tight tolerances, the ADX10 features a modular threaded capsule, a machined brass body with matte black finish, high quality shielded microphone cable and a variety of optional accessories.

SUPPLIED ACCESSORIES:

Tie clip (MC ADX) External foam windscreen (WS10) Carrying pouch (P1)

OPTIONAL ACCESSORIES:

WS10S - Snap to fit external windscreen
MC10L - Metal clip with tension fit wire loop
APS 910 - Phantom power adapter
APS 911 - Battery / Phantom power adapter

APS 911 - Battery / Phantom power adapter with on off switch and bass roll-off

MODEL VARIATIONS:

ADX10 P - Same as above with APS-910 for hard wired use ADX10 FLP - Same as above with flute clip (MC FLUTE) to replace tie clip





MC10L







FEATURES:

Small, lightweight, low profile
Natural, accurate sound reproduction
Easy to use and set up
Field replaceable capsule
Available for wireless and wired applications

APPLICATIONS:

Speech

Flute

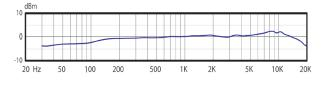
Acoustic instruments and hand drums

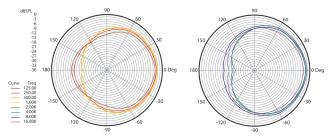
ADX10

SPECIFICATIONS:

OF LOII ICATIONS.	
Transducer Type	Pre-Polarized Condenser
Frequency Response	50 Hz - 18 kHz
Polar Pattern	Cardioid
Output Impedance	800 Ohms balanced
Sensitivity	4.5 mV / Pa @ 1k
Equivalent Noise Level	25 dB (A weighted)
Signal to Noise Ratio	69 dB
Power Requirements	9 - 52 Volts phantom
Maximum SPL	≥120 dB
Cable/Connector	Shielded 3' terminating to
	a miniature 3 pin
	Female XLR connector
Polarity	Positive pressure on
	diaphragm produces
	positive voltage on pin
	2 relative to pin 3
Housing/Finish	Brass /
	Black E-Coat
Weight	110 g / 4 ounces
Length	25 mm / .98 inches

FREQUENCY / POLARS:





***All specifications subject to change without notice.

SERVICE AND WARRANTY:

This microphone is under warranty for a period of 3 years from any and all manufacturing defects. Should your microphone fail in any way, please contact the Audix Service department at 503-682-6933. A Return Authorization number is required before returning any products.

CARE AND MAINTENANCE:

The ADX10 is manufactured to exacting specs with roadworthy construction. However, the capsule is highly sensitive and should be handled with care.

Avoid extreme temperatures and be sure to store your microphone in the pouch provided when not in use. Moisture of any kind can adversely affect the sound and performance of your microphone

ARCHITECTS AND ENGINEERS SPECIFICATIONS:

The microphone shall be of the condenser type with a modular threaded capsule. The microphone shall be available in a cardioid polar pattern and shall have a 3' or 8' cable (depending on model) terminating in a mini-XLR female connector. The microphone shall have a sensitivity of 4.5 mV /Pa and a nominal impedance of 800 ohms at 1 kHz. The microphone shall have a maximum SPL level of ≥120 dB and shall be machined out of brass with a length of 25 mm and a capsule diameter of 10 mm. The microphone shall be the Audix ADX10.

OPERATION AND MAINTENANCE:

The ADX10 is designed to plug directly into the bodypack of the RAD360 wireless system. To use the ADX10 as a wired mic, you will need the version that includes phantom power supply (model ADX10 P). For flute, you will need model ADX10 FLP.

The ADX10 P and ADX10 FLP are low impedance microphone and should be plugged into a "mic level" input on your console, mixer, or recording device. The ADX10 P and ADX10 FLP require phantom power and will NOT operate without phantom power voltage (minimum of 9 - 48 Volts) which is available on most professional mic preamps and mixing devices. If phantom power is not available on your equipment, use the Audix APS 911 which is an optional accessory that allows for battery operation. Avoid plugging or unplugging the microphone from a PA system unless the channel is muted or the volume of the system turned down. Failure to do so may result in a loud "popping" noise which could seriously damage the speakers in the PA system.

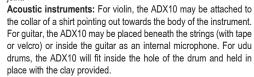
APS-910 phantom power adapter: Note that the mini-XLRf connector at the end of the ADX10 P and ADX10 FLP plug into mini-XLRm side of the APS910 power adapter. From there, plug a standard XLR-XLR microphone cable to complete the connection from the APS 910 to the mixing board.

USER TIPS:

Lavalier: The ADX10 can be attached to a tie, a lapel, or to fabric by mean of the the supplied alligator style clip. For best results, the microphone should be positioned so that the capsule of the microphone is in an upward position and 4-6 inches from the mouth. Be sure that the round ports on the microphone capsule always remain exposed and do not get covered up in any way by clothing.

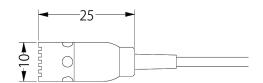
It is recommended to use the supplied external windscreen to help reduce popping and breath noise.

Flute (Model ADX10-FLP): With the "crown" detached, simply place the "O-ring" portion of the ADX10 FLP mic clip at the end of the "head join" (as illustrated) and reattach the crown to the head





DIMENSIONS (mm):







AUDIX WARRANTY REGISTRATION FORM

Name:		Model:	
Company:		Serial Number:	
Address:		Store:	
City:		Store Location:	
	Zip:	Purchase Date:	
Phone: ()		Signature:	
Email:		Date:	

Please register your product online at www.audixusa.com or mail this form to: Audix Microphones P.O. Box 4010 Wilsonville, OR 97070

Please (Check all	that	apply:
□Male	□Fema	le	

Age:	Occupation:
☐ 18 or Under	■Musician
□ 19-25	□ Producer
26-35	☐Sound Eng.
□ 36-45	■Radio/TV
□ 46-55	□ Production

□ 55 +		
_		
How did you hear	about Audix?	
」 Magazine Ad	■Online Ad	
On-line Store	□ Friend	

□ Other

□ Salesman

Primary Instruments:	Product to be used for
□Vocal	Pro live sound
□ Guitar / Bass	□ Pro recording

☐ Guitar / Bass	Pro recording
□Drums	Home recording
	☐ Rehearsal
■Brass	□ Installation
■Woodwinds	☐ School
Ctrings	□ House of Worship

■Woodwinds	☐ School
□ Strings	☐ House of Worship
□ Other	□ Other

Do you own other Audix Products? Model(s)	□Yes	□No
Have you visited the Audix website?	P □ Yes	