R.35-3896 THREE-WAY FULL-RANGE (90° X 60°) WEATHER-RESISTANT LOUDS PEAKER



TECHNICAL SPECIFICATIONS

	S	YS	Т	Ε	M
--	---	----	---	---	---

SYSTEM				
Loudspeaker Type:	Full-range, three-way, tr	riaxial, weather-resistant		
Operating Range:	80 Hz to 16 kHz (-10 dB)			
Frequency Response:	120 Hz to 12.5 kHz (-3 dB)			
Max Input Ratings:	400W RMS, 800W Program 56 volts RMS, 113 volts momentary peak			
Autoformer Taps—70V:	200W, 100W, 50W, 25W and low impedance 200W, 100W, 50W			
	MUSIC	SPEECH		
Maximum Output:	124 dB (130 dB peak)	126 dB (132 dB peak)		
	98 dB (125 Hz - 10 kHz) 97 dB (250 Hz - 4 kHz)	100 dB (125 Hz - 10 kHz) 99 dB (250 Hz - 4 kHz)		
Nominal Impedance :	8 ohms, 6 ohms @ 9 kHz minimum	8 ohms, 4.1 ohms @ 8 kHz minimum		
Nominal Beamwidth (-6dB):	90° x 60° . 1.6 kHz to 10 kHz			
Axial Q / DI:	11.6/10.7, 1.6 kHz to 10 kHz			
Crossover Frequency:	•			
Recommended High Pass:				
Recommended Amplifier :	800W to 1200W at 8 ohn	15		
TRIAXIAL TRANSDUCERS				
Low Frequency:	1x 8" Carbon ring NeverWet™* treated cone, 3" VC			
	2 x 2.35" MultiSource Waveguide™ compression			
High Frequency:	High Frequency: 1x1" exit compression			
PHYSICAL				
Input Connection:	NL4 Speakon-type connector for low impedance operation only; and 7-position terminal strip for low impedance or constant voltage operation			
Controls:	Music / speech switch, 70V/100V operation jumper			
Enclosure:	ABS plastic, matte finish	, paintable		
Finish:	Light Grey, Black or White (standard) RAL # 7038, 9004 or 9003			
	Two M8 rigging points, zinc-rich epoxy DLPC yoke, included integral safety cable mounting point			
	3-layer Weather-Stop™ featuring NeverWet™ treated polyester mesh, foam, zinc-rich DLPC perforated steel color-matched to enclosure			
Input Panel Weather Cover:	Color-matched ABS plastic with 13.5mm ID gland nut installed in .82" knockout			
Environmental:	IP55W per IEC 529 at the recommended 5° down-tilt, designed to MIL-STD-810G $$			
Dimensions – H x W x D:	11" x 13" x 13.5" (279 x 330 x 343 mm)			
Loudspeaker Unit Weight:	: 34 lbs (15.4 kg) with included yoke			
Shipping Weight:	ing Weight: 40 lbs (18.1 kg)			
ACCESSORIES				
Vari-Tilt™ Yoke:	R-VTY35. Provides pan-tilt aiming; color-matched zinc-rich epoxy DLPC steel with SS hardware			
Full Rotation Yoke:	R-FRY35. Provides full rotation mounting capability for down-firing application (i.e. top of press box); zinc-rich epoxy DLPC steel with SS hardware			



Shown with grille removed



Available in Light Grey, Black or White (standard)

APPLICATIONS

- · Theme and Amusement Parks
- · Outdoor Entertainment Centers
- · Malls, Fairgrounds, Race Tracks
- Multipurpose Indoor/Outdoor
- Venues
- Swimming pools
- · Athletic Fields
- · Convention Centers
- Cruise Ships
- Factories

Stadiums and Arenas FEATURES

- · Excellent musicality and intelligibility, low distortion, and high sensitivity and output
- · Weather-resistant, compact, matte finish paintable high impact ABS plastic modified-trapezoidal enclosure
- NeverWet[™] treated grille and LF driver cones, polymer HF and MR diaphragms, and moisture-sealed crossover
- Corrosion-resistant zinc-rich epoxy dual-layer powdercoated (DLPC) steel grille and low-profile yoke
- Innovative MultiSource Waveguide™ (MSW) horn design for high frequency and dual midrange drivers
- 200W autoformer (standard)
- · Light Grey, Black and White finish standard. Custom colors available upon request
- · Five-year product warranty / Fifteen-year enclosure warrantv

DESCRIPTION

The R.35-3896 is a fully horn-loaded triaxial three-way, fullrange loudspeaker system designed to provide high quality voice and music reproduction in applications requiring extreme weather resistance. It is designed to withstand long-term exposure to tough, environmental conditions and to provide musical performance normally only associated with indoor loudspeakers. The R.35-3896 features Community's innovative MultiSource Waveguide™ horn design; the output from the dual midrange compression drivers and 1-inch exit HF driver are combined seamlessly into a single time-coherent source, resulting in excellent musicality, intelligibility and dispersion consistency. The high output, 3-inch voice coil, 8-inch carbon ring cone LF driver features a flange-less frame design that permits a cone area nearly equivalent to a typical 10-inch driver, resulting in high sensitivity and increased LF extension. The low LF/MR passive crossover point results in improved midrange pattern control and elimination of horn coloration in the LF response.

The Music / Voice switch allows for additional application flexibility. The "Music" setting provides an out-of-the-box flat response and selecting "Voice" provides up to a 5dB boost for increased vocal projection and intelligibility. The LF cone is treated with the same NeverWet™ coating as the grille cloth to ensure trouble-free performance in the

NOTE: All wattage figures are calculated using the rated impedance.

Community strives to improve its products on a continual basis. Specifications af the two to change without notice.

TRC400-8. Transformer for 70V and 100V lines;

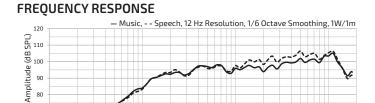
400W Transformer: 18C400-6. Hallstofflie 161, 75, 2012 19 400W @ 8 ohms; taps for full, 1/2, 1/4 and 1/8 power.

^{*} NeverWet is a registered trademark of NeverWet, LLC.

R.35-3896 THREE-WAY FULL-RANGE (90° X 60°) WEATHER-RESISTANT LOUDS PEAKER

10000



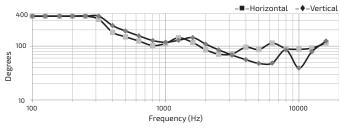


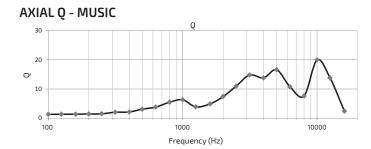
100

IMPEDANCE - Music, -- Speech, Min Z 30 Hz - 16 kHz = 4.1 0hms @ 8 kHz - Music, -- Speech, Mi

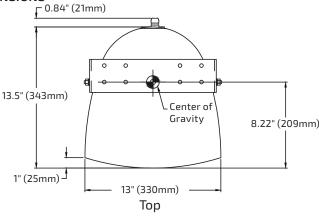


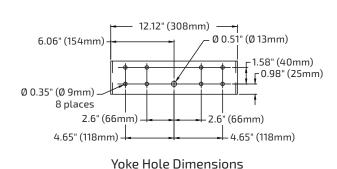
70

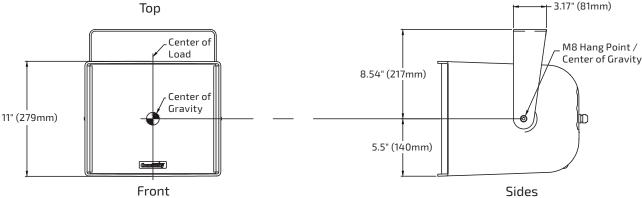




DIMENSIONS







ARCHITECTURAL SPECIFICATIONS

The loudspeaker system shall be a three-way, full-range modified trapezoidal design with one 8-inch (203mm) high-output LF driver mounted triaxially behind a MultiSource Waveguide™ horn containing one 1-inch exit HF compression driver and two 2.35-inch midrange compression drivers. Drivers shall be connected to an integral crossover with crossover frequencies of 850 Hz and 2.7 kHz. The input connections shall be an NL4-type connector and a 7-position terminal strip for standard or autoformer tap operation. There is also a 2-position switch for voice or music applications. The loudspeaker enclosure shall be matte finish high impact ABS plastic with a 1mm perforated steel grille backed by NeverWet™ treated polyester mesh and open cell foam. There shall be two M8 rigging points, and an included steel dual-layer powder-coated mounting yoke. The LF horn and cabinet shell are internally fused to create a monolithic, extremely rigid, resonance-free enclosure. The system shall have a frequency response of 120 Hz to 12.5 kHz (-3 dB SPL) and an input capability of 56V RMS. At the music setting, it shall have a sensitivity at 1W / 1m, 8 ohms nominal impedance, of 98 dB (125 Hz - 10 kHz) and 97 dB (250 Hz - 4 kHz). At the voice setting, it shall have a sensitivity at 1W / 1m, 8 ohms nominal impedance, of 100 dB (125 Hz - 10 kHz) and 99 dB (250 Hz - 4 kHz). The nominal dispersion shall be 90° H x 60° V from 1.6 kHz to 10 kHz. The loudspeaker shall be 11" (279mm) H (front) x 13" (330mm) W x 13.5" (343mm) D and shall weigh 34 lbs (15.4 kg) including the mounting yoke.

CAUTION: Installation of loudspeakers should only be performed by trained and qualified personnel.

It is strongly recommended that a licensed and certified professional structural engineer approve the mounting design.