8050B

Data Sheet Genelec 8050B Active Monitoring System

GENELEC®



GENELEC®



Applications

- · Near Field Monitoring
- Multichannel Audio Monitoring
- Post Production Studios
- Edit Suites
- Radio & TV Broadcasting Studios
- Mastering Control Room
- Mobile Vans

8050B Active Monitoring System

System

The Genelec 8050B is a powerful bi-amplified active monitor system with a wide frequency response and high SPL capability. The 8050B takes full advantage of the unconventional design and advanced technologies of Genelec's 8000 Series loudspeaker range. The allaluminium Minimum Diffraction Enclosure™ (MDE[™]) and advanced Directivity Control Waveguide™ (DCW™) technologies are carefully matched with advanced amplifier and electronic circuitry and the latest driver generation. Bass response extends down to an astounding 35 Hz, while distortion is extremely low due to a unique new rear reflex port design. The system's excellent directivity characteristics and accurate imaging as well as the flexible mounting options make the 8050B the perfect monitoring tool for a wide range of applications.

The 8050B has been specially designed to have considerable LF extension so it can be used as main speaker for most situations. However if greater SPL's and an even lower cutoff frequency are required, it can be complemented with a Genelec subwoofer.

Integrated construction

The 8050B is very easy to set up and use, the only connections required are the mains supply and the line level input. The input is made via a balanced female XLR connector. The input sensitivity of the 8050B can be adjusted for easy level matching with other audio equipment.

The integrated design allows the amplifiers and the drivers to be calibrated as a single unit, eliminating the effects of component tolerances and ensuring consistent production quality.

Crossover filters

The amplifier unit contains an active crossover, a feature more commonly used in large and expensive control room monitors. This is the ideal method for dividing the input signal between the driver units. The active crossover allows the overall response of the system to be optimized to an extent impossible with a passive system. To maintain uniform frequency balance in differing acoustic environments, special calibrated controls are included in the active crossover network. These controls include "treble tilt", "bass tilt" and "bass roll-off" functions.

A new function, "desktop low frequency" control attenuates the bass frequencies around 160 Hz by 4 dB. This feature is designed to compensate for the boost often occurring at this frequency range when the loudspeaker is placed upon a meter bridge, table or a similar reflective horizontal surface.

Amplifiers

The bass and treble amplifiers produce 150 and 120 watts of output power each, with

very low THD and IM distortion values. Each amplifier is designed to precisely match the driver it is connected to, thus ensuring the highest subjective sound quality currently possible. The amplifier unit also contains a protection circuit that monitors the output levels and prevents any damage to the drivers. This makes the system immune to overloads and spurious signals.

Drivers

A 25 mm (1") metal dome tweeter is loaded by an advanced DCW[™] waveguide, which is integrated into the one piece front baffle. The improved DCW[™] provides superior directivity charcteristics and perfect matching between the drivers.

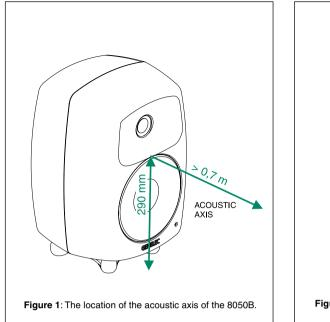
The 205 mm (8") bass cone driver is mounted in a newly designed bass reflex enclosure. The long, flow optimized reflex tube has a large cross sectional area and terminates with a wide flare at the back of the enclosure.

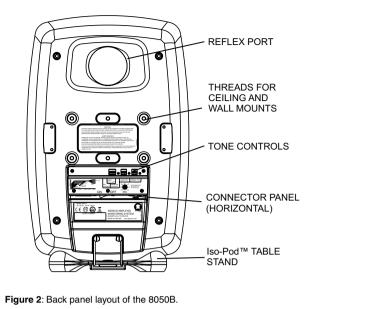
Protective grilles are positioned in front of both drivers. Magnetic shielding is standard on the 8050B. Shielding is vital for applications such as video post production, where stray magnetic fields must be minimized.

ISS[™] autostart function

When the power switch on the back panel of the loudspeaker is set to "ON", the Intelligent Signal Sensing[™] (ISS[™]) autostart function of the 8035B is active. Automatic power-

GENELEC[®]





ing down to standby mode happens after a certain time when playback has ended. The power consumption in standby mode is typically less than 0.5 watts. The playback will automatically resume once an input signal is detected from the source.

There is a slight delay in the automatic powering up. If this is undesirable, the ISS[™] function can be disabled by setting the "ISS DISABLE" switch on the back panel to "ON" position. In this mode, the monitor is powered on and off using the power switch on the back panel.

MDE[™] and DCW[™] Technology

The Minimum Diffraction Enclosure™ (MDE[™]) Technology increases the performance of the Genelec 8000 Series loudspeakers by minimizing edge diffraction and improving frequency and power response. The edges of the enclosure are rounded and blend seamlessly into the enlarged Directivity Control Waveguide™. Surface discontinuities that cause diffraction are minimized. The curved walls of the die-cast aluminium enclosure are thin but rigid, allowing maximum internal volume while also providing improved EMC shielding and heat dissipation for the amplifiers. Locating the reflex port to the back of the enclosure allows a generously dimensioned reflex port for minimal port noise and excellent bass articulation while freeing the front baffle for an enlarged and optimized DCW™.

The advanced DCWTM is designed to match the performance of the drivers in terms of both frequency response and directivity. This results in a smoother overall frequency response on and off axis. In addition, the improved directivity control causes more direct sound and less reflected sound to be received at the listening position, providing improved imaging and reducing the effects of differing control room acoustics. The DCWTM improves the drive unit sensitivity by +2 to +6 dB (depending on the particular application), thus also increasing the available system maximum sound pressure level.

Mounting

The 8050B offers several mounting options: The vibration insulating Isolation Positioner/ DecouplerTM (Iso-PodTM) table stand allows tilting the speaker for correct alignment of the acoustic axis. The stand can be attached to three mounting points allowing vertical and symmetrical horizontal positioning. On the rear of the enclosure there are two sets of M6x10 mm threaded holes to accommodate an Omnimount[®] size 60.0 bracket. On the base of the enclosure is a M10x10 mm threaded hole which can be used for securing the loudspeaker to its base.

Guarantee

The 8050B is guaranteed for a period of two years against faults in materials or workmanship.



Figure 3: The curved reflex tube provides low distortion and excellent bass extension.



Figure 4: The vibration isolating Iso-Pod table stand provides adjustable speaker tilt.

8050B Data Sheet

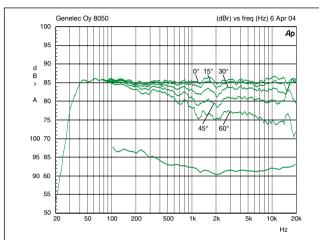


Figure 3: The upper curve group shows the horizontal directivity characteristics of the 8050B measured at 1 m. The lower curve shows the systems power response.

SYSTEM SPECIFICATIONS

	8050B
Lower cut-off frequency, -3 dB Upper cut-off frequency, -3 dB	≤ 35 Hz ≥ 20 kHz
Free field frequency response of system (± 2.0 dB)	38 Hz - 20 kHz
Maximum short term sine wave acoustic output on axis in half space, averaged from 100 Hz to 3 kHz @ 1 m @ 0.5 m	≥ 110 dB SPL ≥ 116 dB SPL
Maximum long term RMS acoustic output in same conditions with IEC weighted noise (limited by driver unit protection circuit) @ 1 m	≥ 101 dB SPL
Maximum peak acoustic output per pair above console top, @ 1 m from the listening position with music material	≥ 120 dB SPL
Self generated noise level in free field @ 1m on axis (A-weighted)	≤ -10 dB
Harmonic distortion at 90 dB SPL @ 1m on axis Freq. 50 to 100 Hz > 100 Hz	< 2 % < 0.5 %
Drivers: Bass Treble Both drivers are magnetically shielded	205 mm (8 in) cone 25 mm (1 in) metal dome
Weight:	12.7 kg (28 lbs)
Dimensions: Height (without Iso-Pod™ table support Height (including Iso-Pod™ table support) Width Depth	433 mm (17 ¹ /. _j in) 452 mm (17 ¹³ /. _j in) 286 mm (11 ¹ /. _j in) 278 mm (10 ¹⁵ /. _i in)

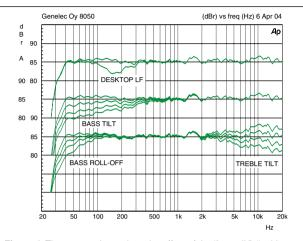


Figure 4: The curves above show the effect of the "bass tilt", "treble tilt", "desktop low frequency" and "bass roll-off" controls on the free field response.

AMPLIFIER SECTION

	8050B
Bass amplifier short term output power Treble amplifier shortterm output power Long term output power is limited by driver unit protection circuitry	150 W (6 Ohm load) 120 W (8 Ohm load)
Amplifier system distortion at nominal output THD SMPTE-IM CCIF-IM DIM 100	
Signal to Noise ratio, referred to full output Bass Treble	≥ 100 dB ≥ 100 dB
Mains voltage	100, 120, 220 or 230 V according to region
Voltage operating range	±10 %
Power consumption Standby Idle Full output	<0.5 W 10 W 170 W

CROSSOVER SECTION 8050B Input connector XLR female Pin 1 gnd, pin 2 +, pin 3 -Input impedance 10 kOhm balanced Input level for maximum short term output of 100 dB SPL @ 1m Adjustable from +6 to -6 dBu Crossover frequency, Bass/Treble 1.8 kHz From +2 to -4 dB & MUTE @ 15 kHz Treble tilt control operating range in 2 dB steps Desktop low frequency control operating range -4 dB @ 160 Hz Bass roll-off control operating range in 2 dB steps From 0 to -6 dB @ 35 Hz From 0 to -6 dB & MUTE @ 100 Hz Bass tilt control operating range in 2 dB steps

The 'CAL' position is with all tone controls set to 'off' and the input sensitivity control to maximum (fully clockwise)

www.genelec.com

Genelec Document BBA0004001b Copyright Genelec Oy 9.2013. All data subject to change without prior notice

GENELEC[®]

International enquiries: Genelec, Olvitie 5 FIN-74100, Iisalmi, Finland Phone +358 17 83881 Fax +358 17 812 267 Email genelec@genelec.com In the U.S. please contact: Genelec, Inc., 7 Tech Circle Natick, MA 01760, U.S.A. Phone +1 508 652 0900 Fax +1 508 652 0909 Email genelec.usa@genelec.com In China please contact: Beijing Genelec Audio Co. Ltd. Jianwai SOHO, Tower 12, Room 2306 39 East 3rd Ring Road Chaoyang District, Beijing 100022, China Phone +86 10 5869 7915 Fax +86 10 5869 7914 In Sweden please contact: Genelec Sverige Box 5521, S-141 05 Huddinge Phone +46 8 449 7070 Fax +46 8 708 7071 Email info@genelec.com