

# AC18/95

### Compact 2-way Loudspeaker System with 1 - 8" LF

#### **Key Features:**

- Compact enclosure
- ▶ 205 mm (8 in) LF transducer
- ▶ 90° x 50° Progressive Transition<sup>™</sup> Field Rotatable Waveguide with a 25 mm (1 in) exit compression driver
- Dual Neutrik NL4 connectors plus screw terminals
- Multiple Attachment Points for Ultimate Flexibility

#### **Applications:**

- Performing Arts Facilities
- Houses of Worship
- Sports Facilities
- Multi Media Spaces
- Retail Spaces
- Presentation Suites
- Educational Facilities
- Portable Audio-Visual Systems

The AC18/95 is a compact full-range loudspeaker system designed to provide maximum bandwidth and SPL in a single system package and yet be visually unobtrusive. The enclosure design allows for installation very close to walls and ceilings making it an ideal choice for under balcony, column, or wall mounting. The high frequency device is a 1" exit compression driver integrated into a newly designed 90° x 50° rotatable PT<sup>™</sup> (Progressive Transition) waveguide providing even coverage throughout the intended listening area. The combination exhibits smooth power response resulting in extremely natural voicing. The AC18/95 utilizes an 8" Symmetrical Field Geometry (SFG<sup>™</sup>) LF Transducer with a copper-clad aluminum edge wound 2.5" voice coil and a copper-clad pole piece that improves performance by reducing voice coil inductance and distortion.

The rugged multi-ply hardwood enclosure is designed to work in the vertical plane as well as in the horizontal plane. Mounting points are provided for an optional U-bracket and for an OmniMount<sup>®</sup> type bracket. The AC18/95 is also equipped with attachment points located on the bottom of the enclosure for a stand mount accessory.

The rugged plywood enclosure features JBL's textured DuraFlex<sup>™</sup> finish and is equipped with a heavy duty powder coated steel, foam-backed grille.



#### Specifications:

System:		
Frequency Range (-10 dB):	52 Hz - 20 kHz	
Frequency Response (+/-3 dB):	63 Hz - 19 kHz	
Horizontal Coverage:	90°	
Vertical Coverage:	50°	
Directivity Factor (Q):		
Directivity Index (DI):	9 dB (avg. 500 Hz - 16 kHz)	
System Sensitivity <sup>1</sup> :	93 SPL dB/1W/1m	
Rated Maximum SPL (1m) <sup>2</sup> :	117 dB	
System Nominal Impedance:	8 Ohms	
Long-Term System Power Rating <sup>3</sup> : (Continuous/Program/Peak):	250 W / 500 W / 1000 W	
AES Standard Power Rating4:		
Crossover:	2.1 kHz	
Transducers:		
Low Frequency Driver:	1 x JBL 228H, 205 mm (8 in) SFG <sup>TM</sup> driver with 64 mm (2.5 in) edge wound voice coil	
High Frequency Driver:	1 x 2408H-1 25 mm (1 in) exit compression driver, 38 mm (1.5 in) voice coil	
High-Frequency Waveguide:	PT-D95HF-1 (Field Rotatable)	
Physical:		
Enclosure:	12 mm and 15 mm exterior grade multi-ply hardwood plywood	
Suspension Attachment:	6 x M8 points; 1 top, 3 bottom, 2 rear. 4 x M6 rear for OmniMount <sup>®</sup> 30.0 and MultiMount <sup>®</sup> MM-022- BT, MM-024-BT, or MM-020-CM.	
Finish:	Black DuraFlex <sup>™</sup> finish. White (-WH) available upon request.	
Optional Weather Resistant Versions5:	WRC & WRX available upon request	
Grille:	Powder coated 16 gauge perforated steel, acoustically transparent foam backing (grille cloth backing on white units)	
Input Connectors:	Neutrik Speakon* NL4 (2 wired in parallel), plus CE-compliant covered barrier strip terminals. Barrier terminals accept up to 5.2 sq mm (10 AGW) wire or max width 9 mm (.375 in) spade lugs. NL4's +1/-1 in parallel with barrier strip (+2/-2 loop through).	
Environmental Specifications:	Mil-Std 810; IPx3 per IEC529. For higher environmental ratings, use WRC or WRX.	
Dimensions (H x W x D):	469.9 x 237.5 x 254.0 mm (18.5 x 9.4 x 10.0 in)	
Weight:	12.8 kg (28.2 lb)	
Optional Accessories:	MTU-18 U-Bracket 365469-001, M8 x 38 mm Tee Knob Thumbscrew Kit for use with BMB-200k or K&M 195/8 stand mount accessory.	

On axis SPL measured in far field and referenced to 1 meter by inverse square law. Average from 300 Hz to 16 kHz. Calculated based on system sensitivity and continuous power handling.

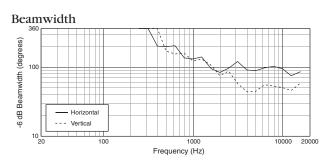
<sup>3</sup>IEC shaped pink noise, 6 dB crest factor, 100 hour duration.

4AES standard 2 hour duration, with IEC system noise spectrum.

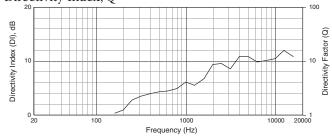
<sup>3</sup>WRC for outdoor placement where the loudspeaker will be sheltered from direct exposure to the elements. WRX for direct exposure or extreme environments, such as tropical or beach, or in areas with salt air, extreme high humidity or rapid changes in temperatures. See WRC/WRX configuration sheet for details.

JBL continually engages in research related to product improvement. Changes introduced into existing products without notice are a routine expression of that philosophy.

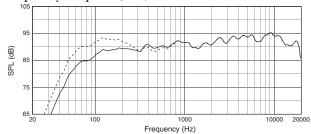
## ► AC18/95 Compact 2-way Loudspeaker System with 1 - 8" LF



Directivity Index, Q



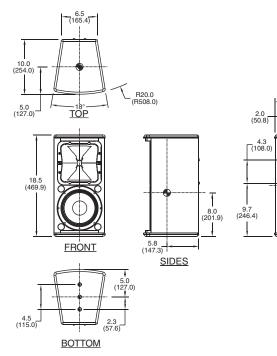
Frequency Response, 1W/1m

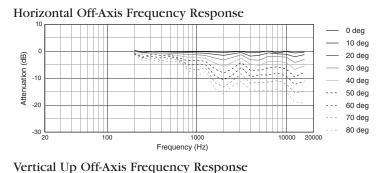




Dimensions in "in" (mm)

For more detailed dimensional information, refer to Application Data Sheet

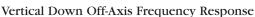




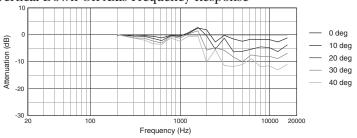
0 deg Attenuation (dB) 10 deg 20 deg -10 30 deg 40 deg -20 -30 L 20

1000 Frequency (Hz)

10000 20000



100



Impedance

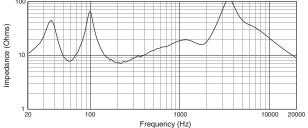
9.4 (237.5)

Q

dШ

REAR

2.1 (53.1)



Measurements obtained in full passive crossover mode with no signal processing. Graphs are from unaltered measured data.

Attachment Points	For Third	Party Accessories:
-------------------	-----------	--------------------

Bottom:	Ultimate Support <sup>™</sup> BMB-200K; Konig & Meyer 195/8
Rear:	OmniMount <sup>®</sup> 30.0; Konig & Meyer 24470 or 24480; MultiMount <sup>®</sup> MM-022-BT, MM-024-BT, MM-020-CM



JBL Professional 8500 Balboa Boulevard, P.O. Box 2200 Northridge, California 91329 U.S.A.

H A Harman International Company © Copyright 2008 JBL Professional

SSAC18/95-50 CRP 5M 05/13