MX396 Multi-Element Boundary Microphones

Overview

Microflex Multi-Element Boundary microphones deliver a unique and versatile tool for conference room installations. Clean and simple in appearance, Multi-Element Boundary mics come in two or three element configurations, combining the coverage of multiple microphones into one small, compact package.

Specifications (subject to change)

Туре	Condenser (electret bias)		
Frequency Response	50–17000 Hz		
Output Impedance	EIA Rated at 150 Ω (170 Ω actual)		
Output Configuration	Active Balanced		
Sensitivity (at 1 kHz , open circuit voltage)	-35 dBV/Pa (18 mV)		
Maximum SPL (1 kHz at 1% THD, 1 k Ω load)	122 dB		
Equivalent Output Noise (A-weighted)	28 dB SPL		
Signal-to-Noise Ratio (referenced at 94 dB SPL at 1 kHz)	66 dB		
Dynamic Range (1 kΩ load at 1 kHz)	94 dB		
Common Mode Rejection (10 Hz to 100 kHz)	45 dB minimum		
Preamplifier Output Clipping Level (1% THD)	-7 dBV (0.5 V)		
Weight	Net: 0.587 kg (1.29 lb) Packaged: 0.916 kg (2.02 lbs)		
Logic Connections	LED IN: Active low (\leq 1.0V), sinks up to 20mA, TTL compatible. Absolute maximum voltage: -0.7V to 50V (up to 50V through 3k Ω). LOGIC OUT: Active low[li 1.0V), sinks up to 20mA, TTL compatible. Absolute maximum voltage: -0.7V to 50V (up to 50V through 3k Ω).		
Mute Switch Attentuation	-50 dB minimum		
Cable	$6.1\mathrm{m}$ (20 ft) attached unterminated cable with three shielded audio pairs and three shielded conductors for logic control.		
Environmental Conditions	Operating Temperature: -18–57 °C (0–135 °F) Storage Temperature: -29–74 °C (-20–165 °F) Relative Humidity: 0–95%		
Power Requirements	MX396/C-DUAL: 48-52 Vdc phantom, 10.0 mA MX396/C-TRI: 48-52 Vdc phantom, 12.0 mA		

Available Models

MX396/C-DUAL	Dual-Element 0-180 Degrees, back or bottom exit cable, mute output, LED input		
MX396/C-TRI	Tri-Element 90-0-90 mic, adjustable to 120-120-120 degrees, back or bottom exit cable, mute output, LED input		

Furnished Accessories/Replacement Parts

65A2190	Fastening Wingnut	R185B	Cardioid Replacement Cartridge (x 1)
31A2165	Fastening Tube	65A2166	Rubber Isolation Rings

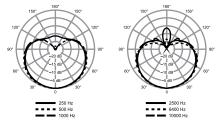
Architectural Specifications

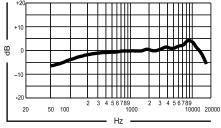
MX396/C Dual - The microphone shall be a surface mounted, black electret condenser microphone with two cardioid polar pattern elements, each with individual channel output. The microphone shall include a logic enabled, bi-colored status indicator ring and programmable mute switch. The microphone shall be resistant to RF interference from portable mobile and handheld devices. The frequency range shall be 50Hz to 17KHz and the sensitivity of each individual element, 18 mV/Pa.

MX396/C Tri - The microphone shall be a surface mounted, black electret condenser microphone with three cardioid polar pattern elements, each with individual channel output. The microphone shall include a logic enabled, bi-colored status indicator ring and programmable mute switch. The microphone shall be resistant to RF interference from portable mobile and handheld devices. The frequency range shall be 50Hz to 17KHz and the sensitivity of each individual element, 18 mV/Pa.



MX396 Multi-Element Boundary Mic Diam. x H: 4 5/16" (110mm) x 15/16" (24mm)





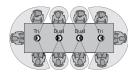
Cross-Table Coverage (Dual) End-Of-Table Coverage (Tri) Center-Of-Table Coverage (Tri)







Example of Boardroom Table Mic Placement Coverage





United States: Shure Incorporated 5800 West Touhy Avenue Niles, IL 60714-4608 USA Phone: 847-600-2000 Fax: 847-600-1212 Email: info@shure.com Europe, Middle East, Africa: Shure Europe GmbH Wannenäckerstr. 28, 74078 Heilbronn, Germany Phone: 49-7131-72140 Fax: 49-7131-721414 Email: info@shure.de Asia, Pacific: Shure Asia Limited 3/F, Citicorp Centre 18 Whitfield Road Causeway Bay, Hong Kong Phone: 852-2893-4290 Fax: 852-2893-4055 Email: info@shure.com.hk Canada, Latin America, Caribbean: Shure Incorporated 5800 West Touhy Avenue Niles, IL 60714-4608 USA Phone: 847-600-2000 Fax: 847-600-6446

Email: international@shure.com