

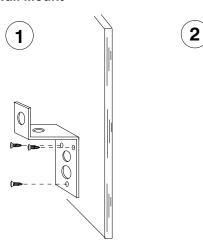
## MODEL UA505 REMOTE ANTENNA MOUNTING BRACKET KIT

The Shure UA505 Remote Antenna Mounting Bracket Kit lets you mount a 1/2-wave antenna away from the receiver or equipment rack. This kit includes one mounting bracket, a bulkhead adapter, and bulkhead adapter nut.

**Note:** Antennas and bracket mounting hardware (screws, washers and nuts) are not included in this kit.

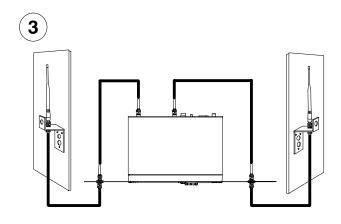
Wall bracket dimensions: 4.662" L X 1.25" W X1.662" H

## Wall Mount

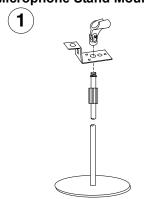


## **Antenna Placement**

- Place antennas as high as possible and away from metal obstructions.
- Placing the antenna behind non-metallic curtains or stage flats is acceptable.
- · Keep antennas separated by at least one wave length.
- Make sure the person using the transmitter can see the receiver antenna at all the times.
- Use RG-8U or equivalent 50  $\Omega$  low-loss cable such as a Shure UA825 or UA850.
- Do not use 1/4-wave antennas for remote mounting.



## **Microphone Stand Mount**







SHURE Incorporated http://www.shure.com
United States, Canada, Latin America, Caribbean:
5800 W. Touhy Avenue, Niles, IL 60714-4608, U.S.A.
Phone: 847-600-2000 U.S. Fax: 847-600-1212 Intl Fax: 847-600-6446
Europe, Middle East, Africa:
Shure Europe GmbH, Phone: 49-7262-92490 Fax: 49-7262-9249114
Asia. Pacific:

Shure Asia Limited, Phone: 852-2893-4290 Fax: 852-2893-4055

