

INSTALLATION MANUAL

SUBSTATION RS-150, RS-160, RS-170, RS-180

Thank you for purchasing TOA's Substation.

Please carefully follow the instructions in this manual to ensure long, trouble-free use of your equipment.

Note: For operation of the units, refer to the VS-900 operating instructions or the N-8000 series operating instructions.

1. GENERAL DESCRIPTION

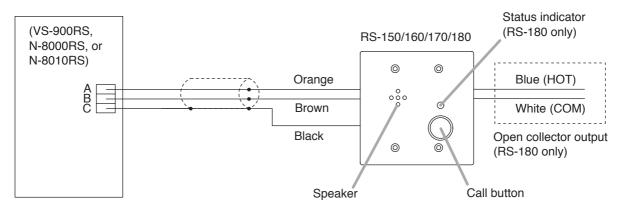
TOA's RS-150, RS-160, RS-170, and RS-180 are Substations designed to be used with TOA's VS-900 Voice Security System and N-8000 Series Packet Intercom System.

Warning

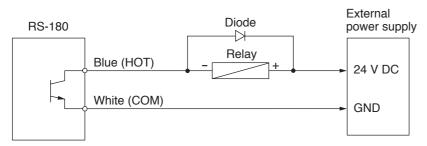
This is a class A product. In a domestic environment this product may cause radio interference in which case the user may be required to take adequate measures.

2. CONNECTION

[Connection to the VS-900RS, N-8000RS, N-8010RS (for 25 V line)]



[Connection to the external relay (RS-180 only)]



Open collector output: 24 V DC (max.), 30 mA.

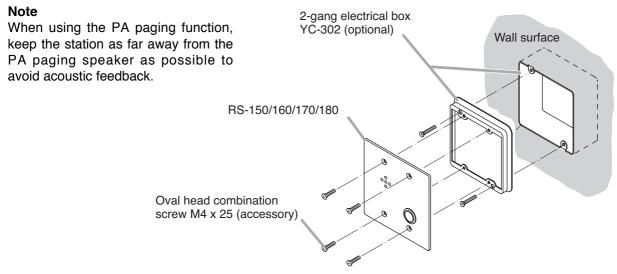
Note: Cut out the control cables if they are not used to avoid short-circuiting.



TOA Corporation

3. MOUNTING

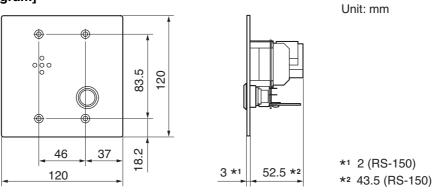
Mount the substation to an electrical box mounted to the wall.



Accessory screws

The RS-150, RS-160, RS-170, and RS-180 come with 2 types of screws: M4 x 25 and UNC No. $6-32 \times 18$. For the electrical box provided with unified threads, use the UNC No. $6-32 \times 18$.

[Dimensional diagram]



4. SPECIFICATIONS

Model No.		RS-150	RS-160	RS-170	RS-180
Rated Input		1 W			
Rated Impedance		625 Ω (1 W, 25 V)			
Internal Speaker		4 cm dynamic type			
Control Output		(RS-180 only) Open collector, Maximum controlled voltage: 30 V DC,			
		Control current: 30 mA			
		(The open collector output is kept turned on till the conversation is finished			
		after the call button was pressed.)			
Operating Temperature		-10 to +50°C			
		(Temperature range not to freeze the speaker and switch)			
Finish (Panel)	Stainless steel, hairline			
(Call switch button)		Resin Metal			
(Printed circuit board)		(RS-170, RS-180 only) Weather-resistant coating			
Dimensions (w) (h)		120 mm			
		120 mm			
	(d)	48.5 mm	57	.5 mm	58.5 mm
Weight		410 g	5	640 g	570 g
Accessories		Machine screw M4 x 25 4, UNC No. 6-32 x 18 4			
Applicable Box (option)		2-gang electrical box : YC-302			

Note: The design and specifications are subject to change without notice for improvement.



URL: http://www.toa.jp/