### Floor Box





#### **NEW "TOOL-LESS" COVER DESIGN!**

The cable access door can be easily removed by lifting the integrated U-Access handle to quickly access the interior compartment, connectors, and cables.

- 11-gauge steel temporary construction cover included
- 11-gauge finished steel cover with choice of carpet edging
- Mitered brass or aluminum carpet edging .5" or .25" high
- Stainless steel compression latches
- · Lift-off full access door

Scrub water approved for carpet, tile, and wood floors!

## DESCRIPTION

Our FL-500P Floor Boxes combine rugged construction and an elegant design for use in carpet, tile, or wood covered floors over poured concrete applications. This makes it the perfect floor box for ballrooms, meeting rooms, public spaces, and high traffic areas. There is ample compartment room to accommodate power, audio, video, telecommunications, and data in one elegant and practical box.

There are a variety of covers to choose from. Options include integrated carpet edging, flat covers for non-carpeted, bare floor applications, and different finishes. The lift-off section of the cover allows full access to internal connector plates and stored cables. The hinged cable exit door flips back to allow the cover to remain in place after connections are made and cables are routed through it. The 0.25" and 0.5" raised edge style and solid covers are UL scrub water approved.

The innovation continues to the "transformable" box bottom. The FL-500P's internal brackets can be arranged to provide numerous options for both high and low voltage standard gang openings, making it the most flexible and easiest to install floor box available. Removable center dividers make passing cables through the various compartments a snap. Integral "Easy Pour" leveling feet are standard on all of the boxes. Several box depths are available. The 3" through 10" deep boxes are UL listed.

The unit includes all of the necessary internal plates and brackets to make "pre" and "post" pour compartment changes quick and easy. Using this system, both high and low voltage gang configurations, along with line voltage compartment isolation, can be implemented "on the fly". This makes just about any cabling / connector scenario possible.

#### **SPECIFICATIONS**

Size: Box: 10" x 12" x depth

Cover: 10.5" x 12.5" x .125"

Flanging: Height: .25" or .5"

Material: Brass or Aluminum

Flat and Solid Covers

FL-500P Floor Bo

also available

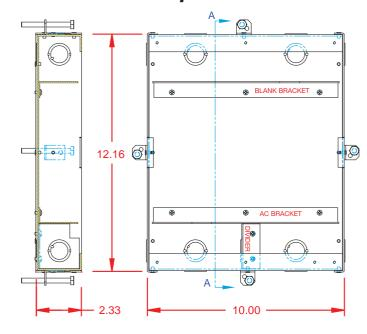
#### **KNOCKOUT SPECIFICATIONS**

FL-500P-2.25"				
KO trade size	Qty/Box			
1/2" / 3/4" Concentric	12			
FL-500P-3"				
KO trade size	Qty/Box			
3/4"	4			
1"	4			
3/4" / 1" Concentric	8			
1" / 1-1/4" Concentric	4			
FL-500P-4"				
KO trade size	Qty/Box			
3/4"	8			
1.00" / 1-1/4" Concentric	4			
1.00" / 1-1/4" / 1-1/2" Concentric	8			
FL-500P-6" thru 10"				
KO trade size	Qty/Box			
3/4"	8			
1.00" / 1-1/4" / 1-1/2" Concentric	12			

41065 LIT1047L

# **BOX BOTTOM DETAIL DRAWINGS**

## FL-500P-2.25-B 2.25" Deep



The FL-500P-2.25-B includes:

- · One Dual Duplex opening bracket
- · One Blank plate
- · One dual Decora style opening bracket
- · One AC Divider bracket



\* Optional brackets available for these box bottoms. See the ordering table for more information.

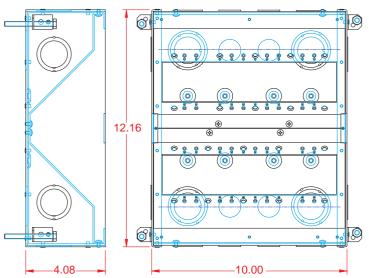
FL-500P-3-B 3" Deep

\* Optional brackets available for these box bottoms.

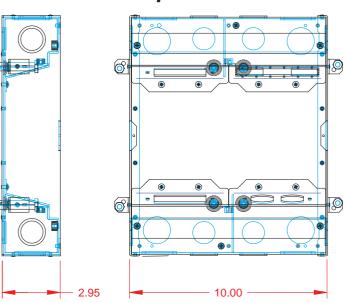
See the ordering table for more information.



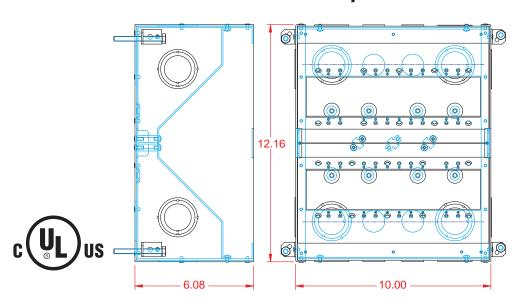




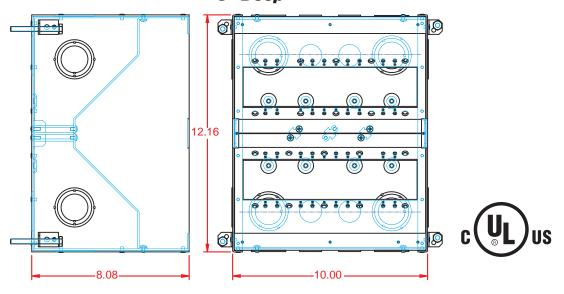




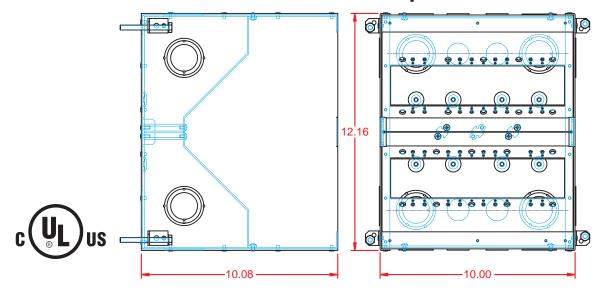
FL-500P-6-B 6" Deep



FL-500P-8-B 8" Deep



FL-500P-10-B 10" Deep



# **PLATE CONFIGURATIONS**

The box contains two identical brackets and either side can be configured as shown using the included parts.

Plate Configuration 1-2



Plate Configuration 1-3



Plate Configuration 2-2



**Plate Configuration 3-1** 



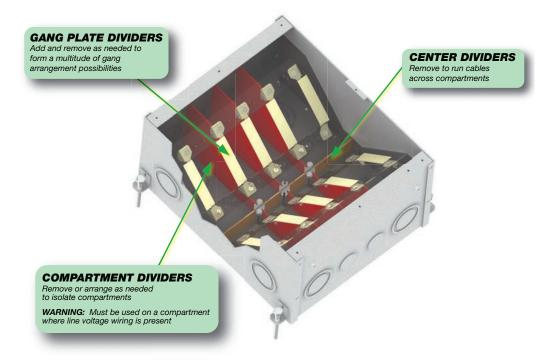
Plate Configuration 4



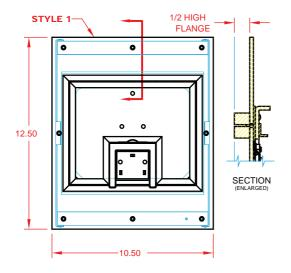
\*Decora plates shown for reference only.

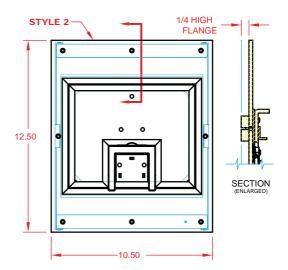
#### FL-500P "TRANSFORMABLE" BOX BOTTOM

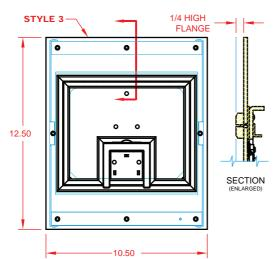
Only on 4" through 10" box bottoms.

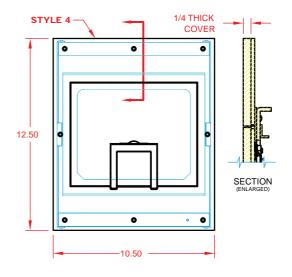


# **COVER DETAIL DRAWINGS**










STY	LE 5	4		
1	0	•	0	
12.50	•	•		
	10.50	_	-	SECTION

STYLE	DESCRIPTION
1	1/2" SQUARED FLANGE FOR CARPET OR TILE
2	1/4" SQUARED FLANGE FOR CARPET OR TILE
3	1/4" BEVELED FLANGE FOR CARPET
4	SOLID COVER, NO FLANGE**
5	SOLID COVER, NO FLANGE, HINGED**

\*\*Note: Cover Shim Kit (FL-500-CSK) may be required to set the height of box "Pre-Pour" so the top of Finish Cover matches top of finished floor.

### **COVER OPTIONS**





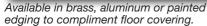












NEW |



See a larger view at bit.ly/1aKZzT6 or scan this QR Code



Not all cover color options are pictured. See the ordering table below for additional options.

#### Floor Box Covers and box bottom ordering information FL-500P – Requires ordering Cover and box bottom separately

Part #	Description						
U-Access Covers - UL Scrub Water Rated for Tile and Carpet Installations							
FL-500P-B-C U-Access	FL-500P Cover With 1/2" Brass Square Flange (Lift off door)						
FL-500P-BLP-C U-Access	FL-500P Cover With 1/4" Brass Beveled Flange (Lift off door)						
FL-500P-BSQ-C U-Access	FL-500P Cover With 1/4" Brass Square Flange (Lift off door)						
FL-500P-S-C U-Access	FL-500P Cover With 1/2" Aluminum Square Flange (Lift off do						
FL-500P-SLP-C U-Access	FL-500P Cover With 1/4" Aluminum Beveled Flange (Lift off door)						
FL-500P-SSQ-C U-Access	FL-500P Cover With 1/4" Aluminum Square Flange (Lift off door)						
FL-500P-PLP-GRY-C U-Access	FL-500P Cover with 1/4" Painted Beveled Flange - Gray (Lift off door)						
FL-500P-PLP-CLY-C U-Access	FL-500P Cover with 1/4" Painted Beveled Flange - Clay (Lift of	off door)					
FL-500P-PLP-BLK-C U-Access	FL-500P Cover with 1/4" Painted Beveled Flange - Black (Lift						
U-A	ccess Covers - UL Scrub Water Rated - No Carpet Trim**	,					
FL-500P-SLD-ALM-C U-Access**	FL-500P Solid Cover w/ Cable Exit (No Flange) - Aluminum						
FL-500P-SLD-BLK-C U-Access**	FL-500P Solid Cover w/ Cable Exit (No Flange) - Black	** Shim kits may be required.					
FL-500P-SLD-CLY-C U-Access**	FL-500P Solid Cover w/ Cable Exit (No Flange) - Clay	Sriiiri kits may be required.					
FL-500P-SLD-GRY-C U-Access**	FL-500P Solid Cover w/ Cable Exit (No Flange) - Gray						
	Covers						
FL-500P-BLK-C	Cover (No Flange) With Hinged Door in Black Sandtex						
FL-500P-OAK-C	Cover (No Flange) With Hinged Door in Lt. Oak Sandtex						
FL-500P-SS-C	Stainless Steel Cover (No Flange) with Hinged Door						
E	Box Bottom - UL Listed - Includes Steel Construction Cover						
FL-500P-2.25-B FL-500P box bottom - 2.25" Deep (Different Internal Brackets) (Not UL)							
FL-500P-3-B	FL-500P box bottom - 3" Deep 4 x 1-Gang Areas						
FL-500P-4-B	FL-500P box bottom - 4" Deep						
FL-500P-6-B	FL-500P box bottom - 6" Deep						
FL-500P-8-B	FL-500P box bottom - 8" Deep						
FL-500P-10-B	FL-500P box bottom - 10" Deep						
	Optional Box Bottom Brackets						
FL-500P-2.25-Decora	2 Decora Openings (No Divider) Replaces Blank Plate (2.25" I						
FL-500P-4-3G	3 Single Gang Openings (No Divider) Replaces 4G Plate (4" E						
FL-500P-6-3G	3 Single Gang Openings (No Divider) Replaces 4G Plate (6" Box Only)						
FL-P3"-DECORA	Optional Bracket For FL-500P/600P 3" - Decora opening						
FL-P3"-DUPLEX	Optional Bracket For FL-500P/600P 3" - Duplex opening						
FL-P3"-6IPS		Optional Bracket For FL-500P/600P 3" - 6-IPS opening					
FL-P3"-BLANK	FL-P3"-BLANK Optional Bracket For FL-500P/600P 3" - Blank plate						
Optional Manufacturers Specific Mounting Brackets							
MMS-FL500/540P-4 Crestron DM-TX-200-C-2G Wallplate Mounting Bracket w/Blank Plate (4" deep box only)							
Pour Pan Accessories							
FL-GRD2	2" Grade Mounting Kit						
FL-GRD4	4" Grade Mounting Kit						
Optional Shim Kit**							
FL-500-CSK	Temporary and Final Cover Shim Kit						
Leaven American Control of the Contr							







Web: www.fsrinc.com · E-mail: sales@fsrinc.com LIT1047K